PLCC2 SMD Top View Package LED SMP2-SBWC, SUPER BLUE



SMP2-SBWC

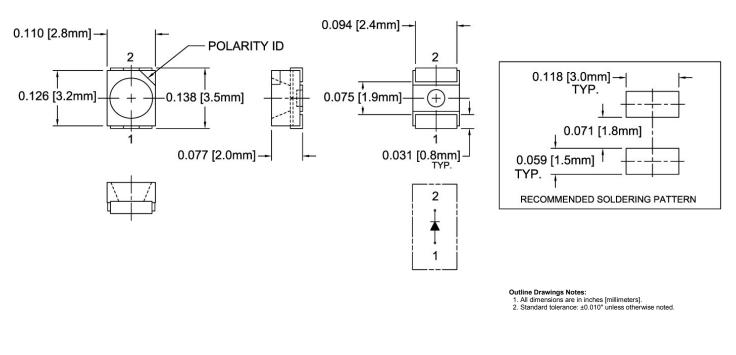
- Industry Standard PLCC2 Footprint
- Low Profile Package
- High Luminous Intensity
- Wide Viewing Angle
- High Power Efficiency

Bivar SMP2 LED is offered in an industry standard PLCC2 package with high luminous intensity and wide viewing angles. The miniature package is ideal for small scale applications such as illumination, general indication, and backlighting. Low power consumption and excellent long life reliability are suitable for battery powered equipment. The robust package is ideal for harsh working environments and can be used in clusters for high luminous applications. Wide variety of color and intensity combinations are available to meet any illumination needs. Bivar SMP2 LED is packaged in standard tape and reels for pick and place assemblies.

ana na mana na

Part Number	Material	Emitted Color	Lumen Typ. mcd	Lens Color	Viewing Angle
SMP2-SBWC	InGaN	Super Blue	285	Water Clear	120°

Outline Dimensions





Bivar reserves the right to make changes at any time without notice.



Absolute Maximum Ratings

 $T_A = 25^{\circ}C$ unless otherwise noted

Power Dissipation	100 mW
Continuous Forward Current	30 mA
Peak Forward Current ¹	100 mA
Reverse Voltage	5 V
Derating Linear From 25°C	0.4 mA/°C
Operating Temperature Range	-40 ~ +85°C
Storage Temperature Range	-40 ~ +100°C
Lead Soldering Temperature (1.6 mm from body) ²	260°C
Electrostatic Discharge (HBM)	2000 V

Notes: 1. 10% Duty Cycle, Pulse Width ≤ 0.1 msec.

2. Solder time less than 5 seconds at temperature extreme.

Electrical Characteristics

 $T_A = 25^{\circ}C \& I_F = 20 \text{ mA}$ unless otherwise noted

Emitting Color	•		Recommend Forward Current (mA)	Reverse Current (μΑ) V _R =5V	Dominant Wavelength (nm) ²		Luminous Intensity (mcd) ³		Viewing Angle 2 ⊖ ½ (deg)	
	ТҮР	MAX	ТҮР	МАХ	MIN	ТҮР	MAX	MIN	ТҮР	ТҮР
Super Blue	3.2	3.5	20	10	463	470	471	115	285	120

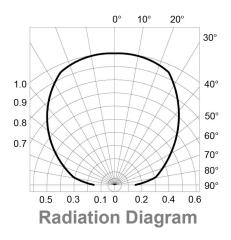
Notes: 1. Tolerance of Forward Voltage : ±0.05V.

2. Tolerance of Dominant Wavelength : ±0.1nm.

3. Tolerance of Luminous Intensity : ±15%.

Directivity Radiation

 $T_A = 25^{\circ}C$ unless otherwise noted



Bivar reserves the right to make changes at any time without notice.

PLCC2 SMD Top View Package LED SMP2-SBWC, SUPER BLUE



Typical Electrical / Optical Characteristics Curves

 $T_A = 25^{\circ}C$ unless otherwise noted

Relative Spectrum Emission $I_{rel} = f(I)$, $T_A = 25^{\circ}C$, $I_F = 20$ mA V(I) = Standard eye response curve

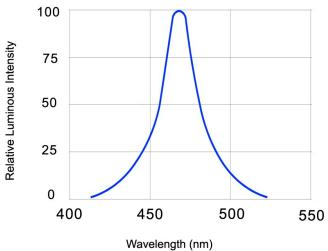
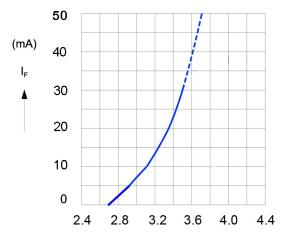


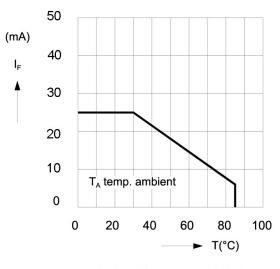
Fig.1 Relative Luminous Intensity vs. Wavelength

Forward Current $I_F = f(V_F)$ $T_A = 25^{\circ}C$



Forward Voltage (V) Fig.2 Forward Current vs. Forward Voltage

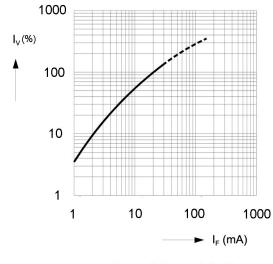
Ambient Temperature vs. Allowable Forward Current



Ambient Temperature T_A (°C)

Fig.4 Forward Current vs. Ambient Temperature

Relative Luminous Intensity I_v/I_v (20 mA) = f (I_F) $T_A = 25^{\circ}C$



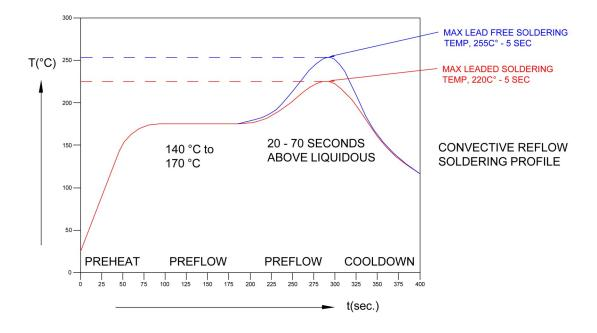
Forward Current I_F (mA)



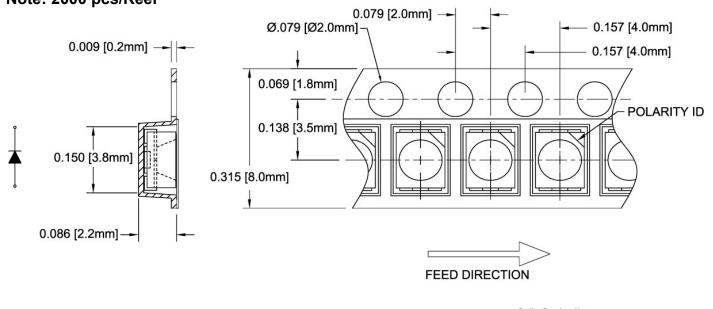
PLCC2 SMD Top View Package LED SMP2-SBWC, SUPER BLUE



Recommended Soldering Conditions



Tape and Reel Dimensions Note: 2000 pcs/Reel

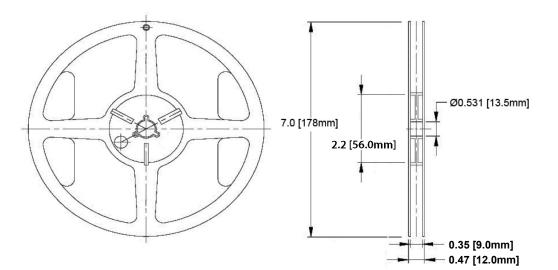


Outline Drawings Notes: 1. All dimensions are in inches [millimeters]. 2. Standard tolerance: ±0.010" unless otherwise noted.

Bivar reserves the right to make changes at any time without notice

PLCC2 SMD Top View Package LED SMP2-SBWC, SUPER BLUE





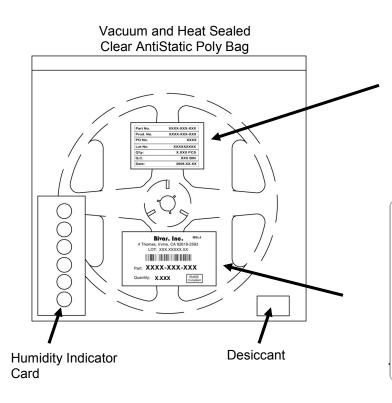
Outline Drawings Notes:

All dimensions are in inches [millimeters].
Standard tolerance unless otherwise noted: X.XXX ± 0.010"

X.XXX ± 0.010 X.X ± 0.1"

Packaging and Labeling Plan

Note: 1 Reel / Bag



Part No.	XXXX-XXX-XXX
Prod. No.	XXXX-XXX-XXX
PO No.	XXXX
Lot No.	XXXXXXXXX
Q'ty:	X.XXX PCS
Q.C.	XXX BIN
Date:	2008.XX.XX

Internal Quality Control Label

Bivar, Inc.	MSL4				
4 Thomas, Irvine, CA 92618	3-2593				
LOT: XXX.XXXXX.XX	<				
Part: XXXX-XXX-XXX					
Quantity: X.XXX	RoHS Compliant				

Bivar Standard Packaging Label

Bivar reserves the right to make changes at any time without notice.